Quality ID #398: Optimal Asthma Control – National Quality Strategy Domain: Effective Clinical Care – Meaningful Measure Area: Management of Chronic Conditions

2022 COLLECTION TYPE: MIPS CLINICAL QUALITY MEASURES (CQMS)

MEASURE TYPE:

Outcome – High Priority

DESCRIPTION:

Composite measure of the percentage of pediatric and adult patients whose asthma is well-controlled as demonstrated by one of three age appropriate patient reported outcome tools and not at risk for exacerbation.

INSTRUCTIONS:

This measure is to be submitted a minimum of <u>once per performance period</u> for all patients with a diagnosis of asthma seen during the performance period. This measure may be submitted by Merit-based Incentive Payment System (MIPS) eligible clinicians who perform the quality actions described in the measure for the primary management of patients with asthma based on the services provided and the measure-specific denominator coding.

This measure will be calculated with 7 performance rates:

- 1) Overall Percentage for patients (aged 5-50 years) with well-controlled asthma, without elevated risk of exacerbation
- 2) Percentage of pediatric patients (aged 5-17 years) with well-controlled asthma, without elevated risk of exacerbation
- 3) Percentage of adult patients (aged 18-50 years) with well-controlled asthma, without elevated risk of exacerbation
- 4) Asthma well-controlled (submit the most recent specified asthma control tool result) for patients 5 to 17 with Asthma
- 5) Asthma well-controlled (submit the most recent specified asthma control tool result) for patients 18 to 50 with Asthma
- 6) Patient not at elevated risk of exacerbation for patients 5 to 17 with Asthma
- 7) Patient not at elevated risk of exacerbation for patients 18 to 50 with Asthma

NOTE: Patient encounters for this measure conducted via telehealth (e.g., encounters coded with GQ, GT, 95, or POS 02 modifiers) are allowable.

Measure Submission Type:

Measure data may be submitted by individual MIPS eligible clinicians, groups, or third party intermediaries. The listed denominator criteria are used to identify the intended patient population. The numerator options included in this specification are used to submit the quality actions as allowed by the measure. The quality data codes listed do not need to be submitted by MIPS eligible clinicians, groups, or third party intermediaries that utilize this modality for submissions; however, these codes may be submitted for those third party intermediaries that utilize Medicare Part B claims data. For more information regarding Application Programming Interface (API), please refer to the Quality Payment Program (QPP) website.

DENOMINATOR (SUBMISSION CRITERIA 1):

Patients ages 5 to 17 with asthma

DENOMINATOR NOTE: *Signifies that this CPT Category I code is a non-covered service under the Medicare Part B Physician Fee Schedule (PFS). These non-covered services should be counted in the denominator population for MIPS CQMs.

Version 6.0 December 2021 Visits to a primary care setting, regardless of the reason for the visit or the scheduling status of the visit (e.g., walk-in) are to be included. In a multi-specialty clinic setting, patients who have visits from both the primary care setting and the urgent care setting during the performance period are to be included. M1021 may be used if the patient is only evaluated at an urgent care visit and is not considered an established patient to allow for care coordination or follow up.

Denominator Criteria (Eligible Cases) 1:

Patients aged 5-17 years

<u>and</u>

Diagnosis for asthma (ICD-10-CM): J45.20, J45.21, J45.22, J45.30, J45.31, J45.32, J45.40, J45.41, J45.42, J45.50, J45.51, J45.52, J45.901, J45.902, J45.909, J45.990, J45.991, J45.998 **AND**

Patient had a diagnosis of asthma with any contact during the current or prior performance period OR had asthma present on an active problem list any time during the performance period AND

Established patient office or telehealth visit during the performance period (CPT): 99211, 99212, 99213, 99214,

99215, 99392*, 99393*, 99394*, 99395*, 99396*, 99421, 99422, 99423, 99441, 99442, 99443 AND NOT

DENOMINATOR EXCLUSIONS:

Diagnosis for chronic obstructive pulmonary disease, emphysema, cystic fibrosis, or acute respiratory failure

- The following codes would be sufficient to define the Denominator Exclusion of chronic obstructive pulmonary disease, emphysema, cystic fibrosis, or acute respiratory failure: E84.0, E84.11, E84.19, E84.8, E84.9, J43.0, J43.1, J43.2, J43.8, J43.9, J44.0, J44.1, J44.9, J68.4, J96.00, J96.01, J96.02, J96.20, J96.21, J96.22, J98.2, J98.3.
- For historical reference purposes, these ICD-9 codes if documented would be sufficient to define the Denominator Exclusion of chronic obstructive pulmonary disease, emphysema, cystic fibrosis, or acute respiratory failure: 277.00, 277.01, 277.02, 277.03, 277.09, 491.20, 491.21, 491.22, 492.0, 492.8, 493.20, 493.21, 493.22, 496, 506.4, 518.1, 518.2, 518.81

<u> 0R</u>

Patient died prior to the end of the performance period OR

Patient was a permanent nursing home resident any time during the performance period OR

Patient was in hospice or receiving palliative care services at any time during the performance period

Patient had only urgent care visits during the performance period: M1021

NUMERATOR (ALL OR NOTHING):

The number of asthma patients who meet ALL of the following targets

Numerator Options:

Each component should be submitted in order to determine the data completeness and performance rate for the overall percentage of patients that meet ALL targets represented as the numerator.

COMPONENT 1:

Asthma well-controlled (submit the most recent asthma control tool result available during the measurement period)

- Asthma Control Test[™] (ACT) result of 20 or above ages 12 and older
- Childhood Asthma Control Test™ (C-ACT) result of 20 or above ages 11 and younger
- Asthma Control Questionnaire (ACQ) result of 0.75 or lower ages 17 and older
- Asthma Therapy Assessment Questionnaire (ATAQ) result of 0 Pediatric (ages 5 17) or Adult (ages 18 and older)

Component Options: Performance Met:

OR

Performance Not Met:

Asthma well-controlled based on the ACT, C-ACT, ACQ, or ATAQ score and results documented (G9432)

Asthma not well-controlled based on the ACT, C-ACT, ACQ, or ATAQ score, OR specified asthma control tool not used, reason not given (G9434)

AND

COMPONENT 2:

Patient not at elevated risk of exacerbation

NUMERATOR NOTE: To meet performance for this component, documentation of the sum of the patient's submitted values for the following questions must be less than two:

- Number of emergency department visits not resulting in a hospitalization due to asthma in last 12 months
- Number of inpatient hospitalizations requiring an overnight stay due to asthma in last 12 months.

Component Options: Performance Met:

OR

Performance Not Met:

Total number of emergency department visits and inpatient hospitalizations less than two in the past 12 months (G9521)

Total number of emergency department visits and inpatient hospitalizations equal to or greater than two in the past 12 months OR patient not screened, reason not given (G9522)

DENOMINATOR (SUBMISSION CRITERIA 2):

Patients ages 18 to 50 with asthma

DENOMINATOR NOTE: *Signifies that this CPT Category I code is a non-covered service under the Medicare Part B Physician Fee Schedule (PFS). These non-covered services should be counted in the denominator population for MIPS CQMs.

Visits to a primary care setting, regardless of the reason for the visit or the scheduling status of the visit (e.g., walk-in) are to be included. In a multi-specialty clinic setting, patients who have visits from both the primary care setting and the urgent care setting during the performance period are to be included. M1021 may be used if the patient is only evaluated at an urgent care visit and is not considered an established patient to allow for care coordination or follow up.

Denominator Criteria (Eligible Cases) 2:

Patients aged 18-50 years AND Diagnosis for asthma (ICD-10-CM): J45.20, J45.21, J45.22, J45.30, J45.31, J45.32, J45.40, J45.41, J45.42, J45.50, J45.51, J45.52, J45.901, J45.902, J45.909, J45.990, J45.991, J45.998

Version 6.0 December 2021 CPT only copyright 2021 American Medical Association. All rights reserved. Page 3 of 20

Patient had a diagnosis of asthma with any contact during the current or prior performance period OR had asthma present on an active problem list any time during the performance period **AND**

Established patient office or telehealth visit during the performance period (CPT): 99211, 99212, 99213, 99214, 99215, 99392*, 99393*, 99394*, 99395*, 99396*, 99421, 99422, 99423, 99441, 99442, 99443 **AND NOT**

DENOMINATOR EXCLUSIONS:

Diagnosis for chronic obstructive pulmonary disease, emphysema, cystic fibrosis, or acute respiratory failure

- The following codes would be sufficient to define the Denominator Exclusion of chronic obstructive pulmonary disease, emphysema, cystic fibrosis, or acute respiratory failure: E84.0, E84.11, E84.19, E84.8, E84.9, J43.0, J43.1, J43.2, J43.8, J43.9, J44.0, J44.1, J44.9, J68.4, J96.00, J96.01, J96.02, J96.20, J96.21, J96.22, J98.2, J98.3.
- For historical reference purposes, these ICD-9 codes if documented would be sufficient to define the Denominator Exclusion of chronic obstructive pulmonary disease, emphysema, cystic fibrosis, or acute respiratory failure: 277.00, 277.01, 277.02, 277.03, 277.09, 491.20, 491.21, 491.22, 492.0, 492.8, 493.20, 493.21, 493.22, 496, 506.4, 518.1, 518.2, 518.81

<u> 0R</u>

Patient died prior to the end of the performance period

<u> 0R</u>

Patient was a permanent nursing home resident any time during the performance period <u>OR</u>

Patient was in hospice or receiving palliative care services at any time during the performance period

<u> 0R</u>

Patient had only urgent care visits during the performance period: M1021

NUMERATOR (ALL OR NOTHING):

The number of asthma patients who meet ALL of the following targets

Numerator Options:

Each component should be submitted in order to determine the data completeness and performance rate for the overall percentage of patients that meet ALL targets represented as the numerator.

COMPONENT 1:

Asthma well-controlled (submit the most recent asthma control tool result available during the measurement period)

- Asthma Control Test™ (ACT) result of 20 or above ages 12 and older
- Asthma Control Questionnaire (ACQ) result of 0.75 or lower ages 17 and older
- Asthma Therapy Assessment Questionnaire (ATAQ) result of 0 Pediatric (ages 5 17) or Adult (ages 18 and older)

Component Options:

 Performance Met:
 Asthma well-controlled based on the ACT, C-ACT, ACQ, or ATAQ score and results documented (G9432)

 Performance Not Met:
 Asthma not well-controlled based on the ACT, C-ACT, ACQ, or ATAQ score, OR specified asthma control tool not used, reason not given (G9434)

AND

COMPONENT 2:

OR

Patient not at elevated risk of exacerbation

NUMERATOR NOTE: To meet performance for this component, documentation of the sum of the patient's submitted values for the following questions must be less than two:

- Number of emergency department visits not resulting in a hospitalization due to asthma in last 12 months
- Number of inpatient hospitalizations requiring an overnight stay due to asthma in last 12months

<u>OR</u>	<u>Component Options:</u> Performance Met:	Total number of emergency department visits and inpatient hospitalizations less than two in the past 12 months (G9521)				
	Performance Not Met:	Total number of emergency department visits and inpatient hospitalizations equal to or greater than two in the past 12 months OR patient not screened, reason not given (G9522)				

RATIONALE:

Roughly 7% of adults and children in Minnesota are currently living with asthma. Asthma is a chronic disease associated with familial, infectious, allergenic, socioeconomic, psychosocial, and environmental factors. It is not curable but is treatable. Despite improvements in diagnosis and management, and an increased understanding of the epidemiology, immunology, and biology of the disease, asthma prevalence has progressively increased over the past 15 years.

CLINICAL RECOMMENDATION STATEMENTS:

From the National Quality Forum's 2013 report, Patient Reported Outcomes (PROs) in Performance Measurement:

Patient and family engagement is increasingly acknowledged as a key component of a comprehensive strategy, (along with performance improvement and accountability), to achieve a high quality, affordable health system. Emerging evidence affirms that patients who are engaged in their care tend to experience better outcomes and choose less costly but effective interventions.

Historically, with the exception of collecting feedback on satisfaction or experience with care, patients remain an untapped resource in assessing the quality of healthcare and of long-term support services. Patients are a valuable and, arguably, the authoritative source of information on outcomes beyond experience with care. These include health-related quality of life, functional status, symptom and symptom burden, and health behaviors.

Patient Reported Outcome Measures (PROMs) are standardized instruments that capture patients' self-assessment of their health and can provide timely information on patient health status, function, and symptoms over time that can be used to improve patient-centered care and inform clinical decision-making.

The Asthma Control Test[™] (ACT) is a validated self-administered survey utilizing 5 questions to assess asthma control on a scale from 0 (poor control) to 5 (total control) in individuals 12 years and older. © 2002 by QualityMetric Incorporated. Asthma Control Test is a trademark of QualityMetric Incorporated.

The Childhood Asthma Control Test (C-ACT) is a caregiver-assisted, child-completed tool that can be used with or without lung function assessment to assess pediatric asthma control at home or in clinical practice for children ages 4-11 years. It consists of 7 questions of which 4 are child-reported and 3 are caregiver-reported questions. ©2007 The GlaxoSmithKline Group of Companies.

The Asthma Control Questionnaire (ACQ) is a validated, self-administered survey available in various formats from the developer, Elizabeth F. Juniper, MCSP, MSc. Link to ACQ Survey

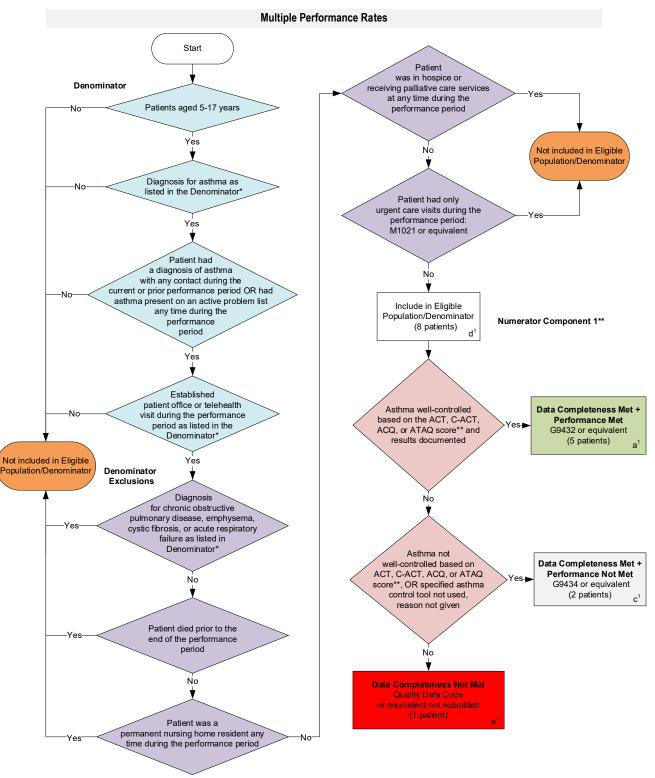
The Asthma Therapy Assessment Questionnaire (ATAQ) is available in a version for adults (18 and over) and a version for children and adolescents (5 – 17). © 2005 Merck Sharp & Dohme Corp., a subsidiary of Merck & Co., Inc.

COPYRIGHT:

© MN Community Measurement, 2021. All rights reserved.

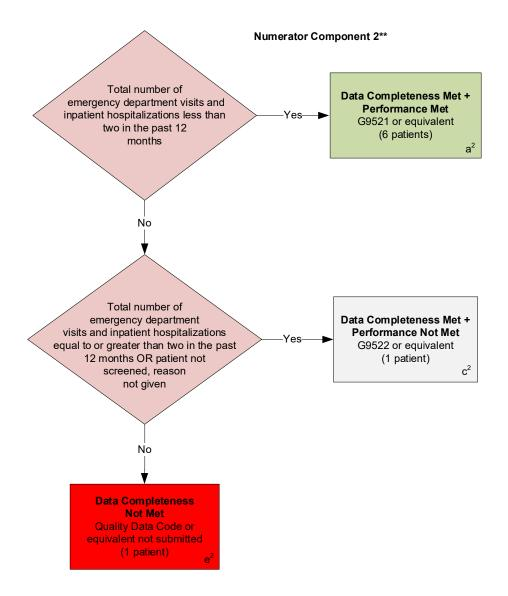
CPT® contained in the Measure specifications is copyright 2004-2021 American Medical Association. ICD-10 is copyright 2021 World Health Organization. All Rights Reserved.

2022 Clinical Quality Measure Flow for Quality ID #398: Optimal Asthma Control Submission Criteria One

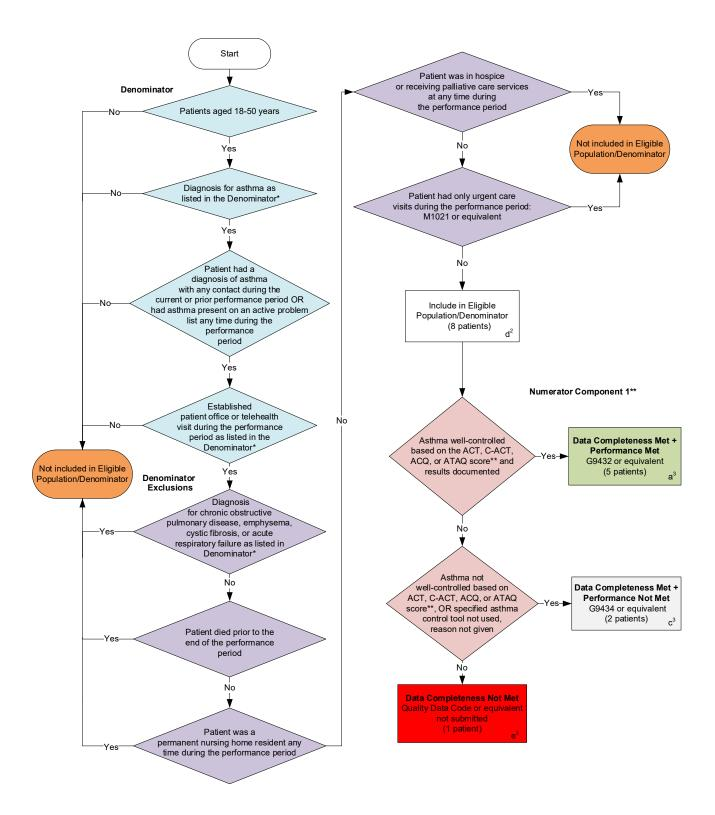


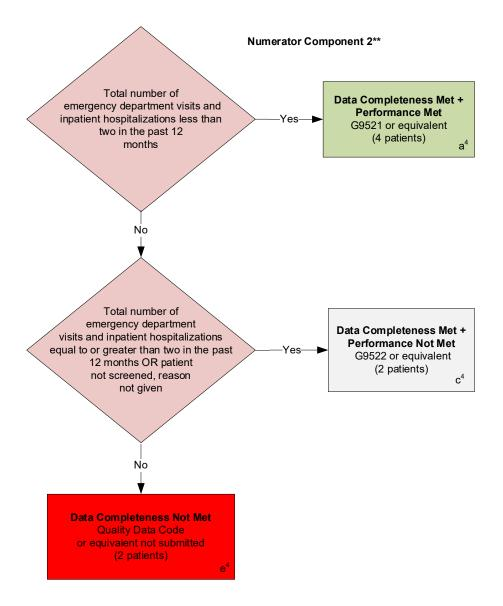
Disclaimer: Refer to the measure specification for specific coding and instructions to submit this measure.

Version 6.0 December 2021 CPT only copyright 2021 American Medical Association. All rights reserved. Page 7 of 20



Submission Criteria Two





Criteria 1	Patient 1	Patient 2	Patient 3	Patient 4	Patient 5	Patient 6	Patient 7	Patient 8
Numerator Component 1	Met (a ¹)	Met (a¹)	Met (a ¹)	Met (a ¹)	Met (a ¹)	Not Met (c ¹)	Not Met (c ¹)	Not Reported (e ¹)
Numerator Component 2	Met (a ²)	Met (a²)	Met (a²)	Met (a ²)	Met (a²)	Met (a²)	Not Met (c²)	Not Reported (e ²)
Data Completeness Criteria 2	Patient 9	Patient 10	Patient 11	Patient 12	Patient 13	Patient 14	Patient 15	Patient 16
Numerator Component 1	Met (a ³)	Not Met (c³)	Met (a ³)	Met (a ³)	Met (a ³)	Met (a ³)	Not Met (c³)	Not Reported (e ³)
Numerator Component 2	Met (a ⁴)	Not Met (c ⁴)	Met (a⁴)	Not Reported (e⁴)	Met (a ⁴)	Met (a⁴)	Not Met (c ⁴)	Not Reported (e ⁴)
Data Completeness Performance Met (a ²	≓ =6 patients) + P			.ATION: Data Co	<u>mpleteness Tv</u> tients = 87.5			
	e Population / Do				tients			
		SAN	IPLE CALCUL/	ATION: Data Co	mpleteness Th	<u>ree***</u>		
Performance Met (a ³		erformance Not	<u>Met (c³=2 patier</u>	<u>nts) = 7 pa</u>	mpleteness Th tients = 87. atients			
	<u>=5 patients) + P</u> e Population / D	erformance Not enominator (d²≕	<u>Met (c³=2 patier</u> 3 patients)	<u>nts) = 7 pa</u>	<u>itients</u> = 87. atients	.50%		
Performance Met (a ³ Eligible Data Completeness Performance Met (a ⁴	<u>≔5 patients) + P</u> e Population / Do	erformance Not enominator (d ² =i SAI erformance Not	Met (c ³ =2 patier 3 patients) MPLE CALCUL Met (c ⁴ =2 patier	n <u>ts)</u> = <u>7 pa</u> = 8 pa ATION: Data Co nts) = <u>6 pa</u>	<u>itients</u> = 87. atients	.50% bur***		
Performance Met (a ³ Eligible Data Completeness Performance Met (a ⁴	<u>=5 patients) + P</u> e Population / Do <u>=</u> <u>=4 patients) + P</u> e Population / Do	erformance Not enominator (d²≕ SAI erformance Not enominator (d²≕	Met (c ³ =2 patier 3 patients) MPLE CALCUL Met (c ⁴ =2 patier 3 patients) Overall Percer	n <u>ts) = 7 pa</u> = 8 pa ATION: Data Co nts) = <u>6 pa</u> = 8 pa	itients = 87. atients mpleteness Fo atients = 75.0 atients atients	.50% bur*** 00%	controlled asth	ma, without elevate

SAMPLE CALCULATION: Performance Rate Two: Percentage of pediatric patients (aged 5-17 years) with well-controlled asth	ma, without				
elevated risk of exacerbation					

Submission Criteria 1, Component 1 and 2: Performance Rate=

Performance Met (a=5 patients)	=	<u>5 patients</u>	=	71.43%
Data Completeness Numerator (7 patients)	=	7 patients		

SAMPLE CALCULATION: Performance Rate Three: Percentage of adult patients (aged 18-50 years) with well-controlled asthma, without elevated risk of exacerbation

 Submission Criteria 2, Component 1 and 2:

 Performance Rate=

 Performance Met (a=4 patients)

 =
 4 patients

 Data Completeness Numerator (6 patients)
 =
 6 patients

SAMPLE CALCULATION: Performance Rate Four: Asthma well-controlled (take the most recent tool result) for patients 5 to 17 with Asthma

 Submission Criteria 1, Component 1:

 Performance Rate=

 ______Performance Met (a¹=5 patients)

 =
 5 patients

 Data Completeness Numerator (7 patients)

 =
 7 patients

SAMPLE CALCULATION: Performance Rate Five: Asthma well-controlled (take the most recent tool result) for patients 18 to 50 with Asthma

Submission Criteria 2, Component 1: Performance Rate=

Performance Met (a ³ =5 patients)	=	5 patients	=	71.43%
Data Completeness Numerator (7 patients)	=	7 patients		

SAMPLE CALCULATION: Performance Rate Six: Patient not at elevated risk of exacerbation for patients 5 to 17 with Asthma

SAMPLE CALCULATION: Performance Rate Seven: Patient not at elevated risk of exacerbation for patients 18 to 50 with Asthma

 Submission Criteria 2, Component 2:

 Performance Rate=

 Performance Met (a⁴=4 patients)

 =
 4 patients

 Data Completeness Numerator (6 patients)
 =
 6 patients

*See the posted measure specification for specific coding and instructions to submit this measure.

**Each component should be submitted in order to determine the data completeness and performance rate for the overall percentage of patients that meet ALL targets represented as the numerator.

***This measure should be calculated with 7 Performance Rates. Review the Sample Calculation to ensure the data completeness and performance rates are calculated accurately. It is anticipated for registry submission that for every Performance Rate, Data Completeness will be submitted. CMS will determine or use the overall Data Completeness and Performance Rate

NOTE: Submission Frequency: Patient-Intermediate

CPT only copyright 2021 American Medical Association. All rights reserved. The measure diagrams were developed by CMS as a supplemental resource to be used in conjunction with the measure specifications. They should not be used alone or as a substitution for the measure specification. v6

CPT only copyright 2021 American Medical Association. All rights reserved. Page 12 of 20

2022 Clinical Quality Measure Flow Narrative for Quality ID #398: Optimal Asthma Control

Disclaimer: Refer to the measure specification for specific coding and instructions to submit this measure.

Multiple Performance Rates

Submission Criteria One:

- 1. Start with Denominator
- 2. Check Patients aged 5-17 years:
 - a. If *Patients aged 5-17 years* equals No, do not include in *Eligible Population/Denominator*. Stop processing.
 - b. If Patients aged 5-17 years equals Yes, proceed to check Diagnosis for asthma as listed in the Denominator*.
- 3. Check Diagnosis for asthma as listed in the Denominator*:
 - a. If *Diagnosis for asthma as listed in the Denominator** equals No, do not include in *Eligible Population/Denominator*. Stop processing.
 - b. If Diagnosis for asthma as listed in the Denominator* equals Yes, proceed to check Patient had a diagnosis of asthma with any contact during the current or prior performance period OR had asthma present on an active problem list any time during the performance period.
- 4. Check Patient had a diagnosis of asthma with any contact during the current or prior performance period OR had asthma present on an active problem list any time during the performance period:
 - a. If Patient had a diagnosis of asthma with any contact during the current or prior performance period OR had asthma present on an active problem list any time during the performance period equals No, do not include in Eligible Population/Denominator. Stop processing.
 - b. If Patient had a diagnosis of asthma with any contact during the current or prior performance period OR had asthma present on an active problem list any time during the performance period equals Yes, proceed to check Established patient office visit or telehealth visit during the performance period as listed in the Denominator*.
- 5. Check Established patient office visit or telehealth visit during the performance period as listed in the Denominator*:
 - a. If Established patient office visit or telehealth visit during the performance period as listed in the Denominator* equals No, do not include in Eligible Population/Denominator. Stop processing.
 - b. If Established patient office visit or telehealth visit during the performance period as listed in the Denominator* equals Yes, proceed to check Diagnosis of chronic obstructive pulmonary disease, emphysema, cystic fibrosis, or acute respiratory failure as listed in Denominator*.
- 6. Check Diagnosis of chronic obstructive pulmonary disease, emphysema, cystic fibrosis, or acute respiratory failure as listed in Denominator*:
 - a. If Diagnosis of chronic obstructive pulmonary disease, emphysema, cystic fibrosis, or acute respiratory failure as listed in Denominator* equals No, proceed to check Patient died prior to the end of the

Version 6.0 December 2021 performance period.

- b. If Diagnosis of chronic obstructive pulmonary disease, emphysema, cystic fibrosis, or acute respiratory failure as listed in Denominator* equals Yes, do not include in *Eligible Population/Denominator*. Stop processing
- 7. Check Patient died prior to the end of the performance period:
 - a. If Patient died prior to the end of the performance period equals No, proceed to check Patient was a permanent nursing home resident any time during the performance period.
 - b. If *Patient died prior to the end of the performance period* equals Yes, do not include in *Eligible Population/Denominator*. Stop processing.
- 8. Check Patient was a permanent nursing home resident any time during the performance period:
 - a. If Patient was a permanent nursing home resident any time during the performance period equals No, proceed to check Patient was in hospice or receiving palliative care services at any time during the performance period.
 - b. If Patient was a permanent nursing home resident any time during the performance period equals Yes, do not include in *Eligible Population/Denominator*. Stop processing.
- 9. Check Patient was in hospice or receiving palliative care services at any time during the performance period:
 - a. If Patient was in hospice or receiving palliative care services at any time during the performance period equals No, proceed to check Patient had only urgent care visits during the performance period.
 - b. If Patient was in hospice or receiving palliative care services at any time during the performance period equals Yes, do not include in *Eligible Population/Denominator*. Stop processing.
- 10. Check Patient had only urgent care visits during the performance period:
 - a. If Patient had only urgent care visits during the performance period equals No, include in Eligible Population/Denominator.
 - b. If *Patient had only urgent care visits during the performance period* equals Yes, do not include in *Eligible Population/Denominator*. Stop processing.
- 11. Denominator Population:
 - a. Denominator Population is all Eligible Patients in the Denominator. Denominator is represented as Denominator in the Sample Calculation listed at the end of this document. Letter d¹ equals 8 patients in the Sample Calculation.
- 12. Start Numerator Component 1^{**} Each component should be submitted in order to determine the data completeness and performance rate for the overall percentage of patients that meet ALL targets represented as the Numerator.
- 13. Check Asthma well-controlled based on the ACT, C-ACT, ACQ, or ATAQ score** and results documented:
 - a. If Asthma well-controlled based on the ACT, C-ACT, ACQ, or ATAQ score** and results documented equals Yes, include in Data Completeness Met and Performance Met.

- Data Completeness Met and Performance Met letter is represented as Data Completeness and Performance Rate in the Sample Calculation listed at the end of this document. Letter a¹ equals 5 patients in the Sample Calculation.
- b. If Asthma well-controlled based on the ACT, C-ACT, ACQ, or ATAQ score** and results documented equals No, proceed to check Asthma not well controlled based on ACT, C-ACT, ACQ, or ATAQ score, OR specified asthma control tool not used, reason not given.
- 14. Check Asthma not well controlled based on ACT, C-ACT, ACQ, or ATAQ score**, OR specified asthma control tool not used, reason not given:
 - a. If Asthma not well controlled based on ACT, C-ACT, ACQ, or ATAQ score^{**}, OR specified asthma control tool not used, reason not given equals Yes, include in Data Completeness Met and Performance Not Met.
 - Data Completeness Met and Performance Not Met letter is represented as Data Completeness in the Sample Calculation listed at the end of this document. Letter c¹ equals 2 patients in the Sample Calculation.
 - b. If Asthma not well controlled based on ACT, C-ACT, ACQ, or ATAQ score**, OR specified asthma control tool not used, reason not given equals No, proceed to check Data Completeness Not Met.
- 15. Check Data Completeness Not Met:
 - If *Data Completeness Not Met*, the Quality Data Code or equivalent was not submitted. Letter e¹ equals 1 patient has been subtracted from the Data Completeness Numerator in the Sample Calculation.
- 16. Start Numerator Component 2^{**} Each component should be submitted in order to determine the data completeness and performance rate for the overall percentage of patients that meet ALL targets represented as the Numerator
- 17. Check Total number of emergency department visits and inpatient hospitalizations less than two in the past 12 months:
 - a. If Total number of emergency department visits and inpatient hospitalizations less than two in the past 12 months equals Yes, include in Data Completeness Met and Performance Met.
 - Data Completeness Met and Performance Met letter is represented as Data Completeness and Performance Rate in the Sample Calculation listed at the end of this document. Letter a² equals 6 patients in the Sample Calculation.
 - b. If Total number of emergency department visits and inpatient hospitalizations less than two in the past 12 months equals No, proceed to check Total number of emergency department visits and inpatient hospitalizations equal to or greater than two in the past 12 months OR patient not screened, reason not given.
- 18. Check Total number of emergency department visits and inpatient hospitalizations equal to or greater than two in the past 12 months OR patient not screened, reason not given:
 - a. If Total number of emergency department visits and inpatient hospitalizations equal to or greater than two in the past 12 months OR patient not screened, reason not given equals Yes, include in Data Completeness Met and Performance Not Met.

- Data Completeness Met and Performance Not Met letter is represented as Data Completeness in the Sample Calculation listed at the end of this document. Letter c² equals 1 patient in the Sample Calculation.
- b. If Total number of emergency department visits and inpatient hospitalizations equal to or greater than two in the past 12 months OR patient not screened, reason not given equals No, proceed to check Data Completeness Not Met.
- 19. Check Data Completeness Not Met:
 - a. If *Data Completeness Not Met*, the Quality Data Code or equivalent was not submitted. Letter e² equals 1 patient has been subtracted from the Data Completeness Numerator in the Sample Calculation.

Submission Criteria Two:

- 1. Start with Denominator
- 2. Check Patients aged 18-50 years:
 - a. If *Patients aged 18-50 years* equals No, do not include in *Eligible Population/Denominator*. Stop processing.
 - b. If Patients aged 18-50 years equals Yes, proceed to check Diagnosis for asthma as listed in the Denominator*.
- 3. Check Diagnosis for asthma as listed in the Denominator*:
 - a. If *Diagnosis for asthma as listed in the Denominator** equals No, do not include in *Eligible Population/Denominator*. Stop processing.
 - b. If Diagnosis for asthma as listed in the Denominator* equals Yes, proceed to check Patient had a diagnosis of asthma with any contact during the current or prior performance period OR had asthma present on an active problem list any time during the performance period.
- 4. Check Patient had a diagnosis of asthma with any contact during the current or prior performance period OR had asthma present on an active problem list any time during the performance period:
 - a. If Patient had a diagnosis of asthma with any contact during the current or prior performance period OR had asthma present on an active problem list any time during the performance period equals No, do not include in Eligible Population/Denominator. Stop processing.
 - b. If Patient had a diagnosis of asthma with any contact during the current or prior performance period OR had asthma present on an active problem list any time during the performance period equals Yes, proceed to check Established patient office visit or telehealth visit during the performance period as listed in the Denominator*.
- 5. Check Established patient office visit or telehealth visit during the performance period as listed in the Denominator*:
 - a. If Established patient office visit or telehealth visit during the performance period as listed in the Denominator* equals No, do not include in Eligible Population/Denominator. Stop processing.
 - b. If Established patient office visit or telehealth visit during the performance period as listed in the Denominator* equals Yes, proceed to check Diagnosis of chronic obstructive pulmonary disease, emphysema, cystic fibrosis, or acute respiratory failure as listed in Denominator*.

- 6. Check Diagnosis of chronic obstructive pulmonary disease, emphysema, cystic fibrosis, or acute respiratory failure as listed in Denominator*:
 - a. If Diagnosis of chronic obstructive pulmonary disease, emphysema, cystic fibrosis, or acute respiratory failure as listed in Denominator* equals No, proceed to check Patient died prior to the end of the performance period.
 - b. If Diagnosis of chronic obstructive pulmonary disease, emphysema, cystic fibrosis, or acute respiratory failure as listed in Denominator* equals Yes, do not include in *Eligible Population/Denominator*. Stop processing.
- 7. Check Patient died prior to the end of the performance period:
 - a. If Patient died prior to the end of the performance period equals No, proceed to check Patient was a permanent nursing home resident any time during the performance period.
 - b. If *Patient died prior to the end of the performance period* equals Yes, do not include in *Eligible Population/Denominator*. Stop processing.
- 8. Check Patient was a permanent nursing home resident any time during the performance period:
 - a. If Patient was a permanent nursing home resident any time during the performance period equals No, proceed to check Patient was in hospice or receiving palliative care services at any time during the performance period.
 - b. If *Patient was a permanent nursing home resident any time during the performance period* equals Yes, do not include in *Eligible Population/Denominator*. Stop processing.
- 9. Check Patient was in hospice or receiving palliative care services at any time during the performance period:
 - a. If Patient was in hospice or receiving palliative care services at any time during the performance period equals No, proceed to check Patient had only urgent care visits during the performance period.
 - b. If *Patient was in hospice or receiving palliative care services at any time during the performance period* equals Yes, do not include in Eligible Population. Stop Processing.
- 10. Check Patient had only urgent care visits during the performance period:
 - a. If Patient had only urgent care visits during the performance period equals No, include in Eligible Population/Denominator.
 - b. If *Patient had only urgent care visits during the performance period* equals Yes, do not include in *Eligible Population/Denominator*. Stop processing.
- 11. Denominator Population:
 - a. Denominator Population is all Eligible Patients in the Denominator. Denominator is represented as Denominator in the Sample Calculation listed at the end of this document. Letter d² equals 8 patients in the Sample Calculation.
- 12. Start Numerator Component 1^{**} Each component should be submitted in order to determine the Data Completeness and Performance Rate for the overall percentage of patients that meet ALL targets represented as the Numerator.

- 13. Check Asthma well-controlled based on the ACT, C-ACT, ACQ, or ATAQ score** and results documented:
 - a. If Asthma well-controlled based on the ACT, C-ACT, ACQ, or ATAQ score** and results documented equals Yes, include in Data Completeness Met and Performance Met.
 - Data Completeness Met and Performance Met letter is represented as Data Completeness and Performance Rate in the Sample Calculation listed at the end of this document. Letter a³ equals 5 patients in the Sample Calculation.
 - b. If Asthma well-controlled based on the ACT, C-ACT, ACQ, or ATAQ score** and results documented equals No, proceed to check Asthma not well-controlled based on ACT, C-ACT, ACQ, or ATAQ score**, OR specified asthma control tool not used, reason not given.
- 14. Check Asthma not well-controlled based on ACT, C-ACT, ACQ, or ATAQ score**, OR specified asthma control tool not used, reason not given:
 - a. If Asthma not well-controlled based on ACT, C-ACT, ACQ, or ATAQ score**, OR specified asthma control tool not used, reason not given equals Yes, include in Data Completeness Met and Performance Not Met.
 - Data Completeness Met and Performance Not Met letter is represented as Data Completeness in the Sample Calculation listed at the end of this document. Letter c³ equals 2 patients in the Sample Calculation.
 - b. If Asthma not well-controlled based on ACT, C-ACT, ACQ, or ATAQ score**, OR specified asthma control tool not used, reason not given equals No, proceed to check Data Completeness Not Met.
- 15. Check Data Completeness Not Met:
 - If *Data Completeness Not Met*, the Quality Data Code or equivalent was not submitted. Letter e³ equals 1 patient has been subtracted from the Data Completeness Numerator in the Sample Calculation.
- Start Numerator Component 2^{**} Each component should be submitted in order to determine the Data Completeness and Performance Rate for the overall percentage of patients that meet ALL targets represented as the Numerator.
- 17. Check Total number of emergency department visits and inpatient hospitalizations less than two in the past 12 months:
 - a. If Total number of emergency department visits and inpatient hospitalizations less than two in the past 12 months equals Yes, include in Data Completeness Met and Performance Met.
 - Data Completeness Met and Performance Met letter is represented as Data Completeness and Performance Rate in the Sample Calculation listed at the end of this document. Letter a⁴ equals 4 patients in the Sample Calculation.
 - b. If Total number of emergency department visits and inpatient hospitalizations less than two in the past 12 months equals No, proceed to check Total number of emergency department visits and inpatient hospitalizations equal to or greater than two in the past 12 months OR patient not screened, reason not given.
- 18. Check Total number of emergency department visits and inpatient hospitalizations equal to or greater than two in the past 12 months OR patient not screened, reason not given:

- a. If Total number of emergency department visits and inpatient hospitalizations equal to or greater than two in the past 12 months OR patient not screened, reason not given equals Yes, include in Data Completeness Met and Performance Not Met.
 - Data Completeness Met and Performance Not Met letter is represented in the Data Completeness in the Sample Calculation listed at the end of this document. Letter c⁴ equals 2 patients in the Sample Calculation.
- b. If Total number of emergency department visits and inpatient hospitalizations equal to or greater than two in the past 12 months OR patient not screened, reason not given equals No, proceed to check Data Completeness Not Met.
- 19. Check Data Completeness Not Met:
 - If Data Completeness Not Met, the Quality Data Code or equivalent was not submitted. Letter e⁴ equals 2 patients have been subtracted from the Data Completeness Numerator in the Sample Calculation.

Sample Calculations

Sample Calculation: Data Completeness One***

Data Completeness equals Performance Met (a¹ equals 5 patients) plus Performance Not Met (c¹ equals 2 patients) divided by Eligible Population / Denominator (d¹ equals 8 patients). All equals 7 patients divided by 8 patients. All equals 87.5 percent.

Sample Calculation: Data Completeness Two***

Data Completeness equals Performance Met (a² equals 6 patients) plus Performance Not Met (c² equals 1 patients) divided by Eligible Population / Denominator (d¹ equals 8 patients). All equals 7 patients divided by 8 patients. All equals 87.5 percent.

Sample Calculation: Data Completeness Three***

Data Completeness equals Performance Met (a³ equals 5 patients) plus Performance Not Met (c³ equals 2 patients) divided by Eligible Population / Denominator (d² equals 8 patients). All equals 7 patients divided by 8 patients. All equals 87.5 percent.

Sample Calculations: Data Completeness Four***

Data Completeness equals Performance Met (a⁴ equals 4 patients) plus Performance Not Met (c⁴ equals 2 patients) divided by Eligible Population / Denominator (d² equals 8 patients). All equals 6 patients divided by 8 patients. All equals 75.00 percent.

Sample Calculation: Performance Rate One: Overall Percentage for patients (aged 5-50 years) with well-controlled asthma, without elevated risk of exacerbation

Submission Criteria 1 and 2:

Performance Rate equals Performance Met (a equals 9 patients) divided by Data Completeness Numerator (13 patients). All equals 9 patients divided by 13 patients. All equals 69.23 percent.

Sample Calculation: Performance Rate Two: Percentage of pediatric patients (aged 5-17 years) with well-controlled asthma, without elevated risk of exacerbation.

Submission Criteria 1, Component 1 and 2:

Version 6.0 CPT only copyright 2021 American Medical Association. All rights reserved. December 2021 Page 19 of 20 Performance Rate equals Performance Met (a equals 5 patients) divided by Data Completeness Numerator (7 patients). All equals 5 patients divided by 7 patients. All equals 71.43 percent.

Sample Calculation: Performance Rate Three: Percentage of adult patients (aged 18-50 years) with well-controlled asthma, without elevated risk of exacerbation

Submission Criteria 2, Component 1 and 2:

Performance Rate equals Performance Met (a equals 4 patients) divided by Data Completeness Numerator (6 patients). All equals 4 patients divided by 6 patients. All equals 66.67 percent.

Sample Calculation: Performance Rate Four: Asthma well-controlled (take the most recent tool result) for patients 5 to 17 with Asthma

Submission Criteria 1, Component 1:

Performance Rate equals Performance Met (a¹ equals 5 patients) divided by Data Completeness Numerator (7 patients). All equals 5 patients divided by 7 patients. All equals 71.43 percent.

Sample Calculation: Performance Rate Five: Asthma well-controlled (take the most recent tool result) for patients 18 to 50 with Asthma

Submission Criteria 2, Component 1:

Performance Rate equals Performance Met (a³ equals 5 patients) divided by Data Completeness Numerator (7 patients). All equals 5 patients divided by 7 patients. All equals 71.43 percent.

Sample Calculation: Performance Rate Six: Patient not at elevated risk of exacerbation for patients 5 to 17 with Asthma

Submission Criteria 1, Component 2:

Performance Rate equals Performance Met (a² equals 6 patients) divided by Data Completeness Numerator (7 patients). All equals 6 patients divided by 7 patients. All equals 85.71 percent.

Sample Calculation: Performance Rate Seven: Patient not at elevated risk of exacerbation for patients 18 to 50 with Asthma

Submission Criteria 2, Component 2:

Performance Rate equals Performance Met (a⁴ equals 4 patients) divided by Data Completeness Numerator (6 patients). All equals 4 patients divided by 6 patients. All equals 66.67 percent.

*See the posted measure specification for specific coding and instructions to submit this measure.

**Each component should be submitted in order to determine the data completeness and performance rate for the overall percentage of patients that meet ALL targets represented as the numerator.

***This measure should be calculated with 7 Performance Rates. Review the Sample Calculation to ensure the data completeness and performance rates are calculated accurately. It is anticipated for registry submission that for every Performance Rate, Data Completeness will be submitted. CMS will determine or use the overall Data Completeness and Performance Rate

NOTE: Submission Frequency: Patient-Intermediate

The measure diagrams were developed by CMS as a supplemental resource to be used in conjunction with the measure specifications. They should not be used alone or as a substitution for the measure specification.

Version 6.0 December 2021